

AJ12 DENTAL CHAIR

DENTAL OPERATORY PACKAGES



AJ12 Chair

Part number: A091201





- AJ12 Electromechanical chair with 3 programmable positions,
- · Articulating headrest,
- Swing out armrest,
- Steel backrest stand,
- Steel base plate,
- · Chair safety switch,
- Wide backrest, Upgraded fiber leather,
- One touchpad attached on armrest, Foot control



Specifications

Environmental requirements

Ambient temperature 41°F ~ 104°F Humidity≤80%

Atomospherical pressure 8.7 psi~ 15.4psi

Electrical requirements

AC110V±22V 50HZ, 60HZ

Motor run time

Intermittent operation 30s on / 5min Off

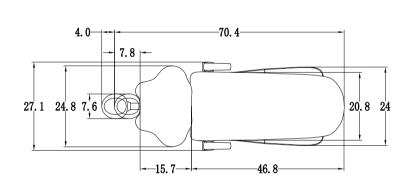
Weight

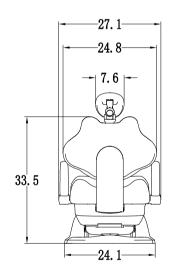
320lbs

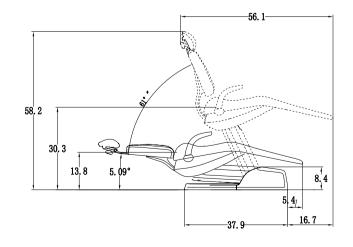
Max patient load

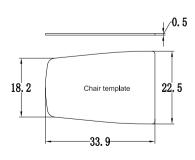
400lbs

Dimensions









Part number : A9121001





- AJ12 EL chair with 3 programmable positions,
- · Articulating headrest, Swing out armrest,
- Steel backrest stand, Steel base plate, Chair safety switch,
- Wide backrest, Upgraded fiber leather,
- One touchpad, Foot control,
- Classic dentist's control head with 3 auto H.P. control,
- Individual water coolant controls,
- Master handpiece air coolant adjustment,
- · Asepsis handpiece tubing,
- Master on/off switch, 1 doctor syringe, Wet/Dry foot control,
- Stainless steel tray with non-slip pad, Flex arm air brake switch,
- Classic 100 Post mounted utility (PMU) with steel side box,
- City water/bottled system, Water outlet and air QD, Solids collector,
- 2 HVE, 1SE, 1 syringe on telescoping assistant's control,
- Junction box with air/water filters, regulators, master shut-off valves,
- 5 ft. umbilical,
- Post mount LED light with sensor control, 3 level intensity adjustment

Part number: A9121011

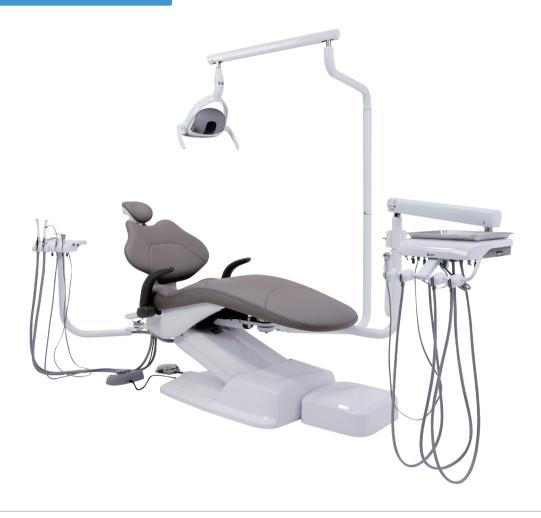




- AJ12 EL chair with 3 programmable positions,
- Articulating headrest, Swing out armrest,
- Steel backrest stand, Steel base plate, Chair safety switch,
- Wide backrest, Upgraded fiber leather,
- One touchpad, Foot control,
- Classic dentist's control head with 3 auto H.P. control,
- Individual water coolant controls,
- Master handpiece air coolant adjustment,
- Asepsis handpiece tubing,
- Master on/off switch, 1 doctor syringe, Remote toggles for cup fill, and bowl rinse, Wet/Dry foot control,
- Stainless steel tray with non-slip pad, Flex arm air brake switch,
- Porcelain cuspidor bowl with strainer, Cup fill & Bowl rinse toggles,
- Classic 101 Post mounted utility (PMU) with steel side box,
- City water/bottled system, Water outlet and air QD, Solids collector,
- 2 HVE, 1SE, 1 syringe on telescoping assistant's control,
- Junction box with air/water filters, regulators, master shut-off valves,
- 5 ft. umbilical,
- Post mount LED light with sensor control, 3 level intensity adjustment



Part number: A9122001





- AJ12 EL chair with 3 programmable positions,
- Articulating headrest, Swing up/down aluminium armrest,
- Wide backrest, upgraded fiber leather, Cast iron chair frame,
- Steel backrest stand, Steel base plate, chair safety switch,
- · One touchpad, Foot control,
- Swing Classic dentist's control head with 3 auto H.P. control,
- Individual water coolant controls,
- Master handpiece air coolant adjustment,
- · Asepsis handpiece tubing,
- · Master on/off switch, 1 doctor syringe,
- Wet/Dry foot control, Stainless steel tray with non-slip pad,
- City/bottled water system, 5 ft umbilical,
- Junction box with air/water filters, regulators, master shut-off valves,
- Chair mounted swing rear assistant vacumm package,
- Water outlet and air QD on assistant tray, Solids collector,
- 2 HVE, 1SE, 1 syringe,
- Post mount LED light with sensor control, 3 level intensity adjustment



Part number : A9122011





- AJ12 EL chair with 3 programmable positions,
- · Articulating headrest, Swing up/down aluminium armrest,
- Wide backrest, upgraded fiber leather, Cast iron chair frame,
- Steel backrest stand, Steel base plate, chair safety switch,
- · One touchpad, Foot control,
- Swing Classic dentist's control head with 3 auto H.P. control,
- · Individual water coolant controls,
- Master handpiece air coolant adjustment,
- · Asepsis handpiece tubing,
- Master on/off switch, 1 doctor syringe,
- Wet/Dry foot control, Stainless steel tray with non-slip pad,
- City/bottled water system, 5 ft umbilical,
- Junction box with air/water filters, regulators, master shut-off valves,
- Swing mount Cuspidor and assistant vacumm package,
- City water/bottled system, Water outlet and air QD, Solids collector,
- 2 HVE, 1SE, 1 syringe on telescoping assistant's control,
- Junction box with air/water filters, regulators, master shut-off valves,
- 5 ft. umbilical.
- · Post mount LED light with sensor control, 3 level intensity adjustment



Upholstery Colors





Add: 1590 S Milliken Ave., unit A, Ontario, CA 91761

www.adsdental.com www.adsequip.com

E-mail: sales@adsequip.com

S Tel: 626-620-0456

Technical Support: 800-488-9708 (West Coast: 626-633-7636 East Coast: 626-366-3848)

Facebook: ADS Dental

▶ Youtube: ADS Dental System

Twitter: ADS Dental System

o Instagram: ADS Dental